The Castalia stochastic generator and its applications to multivariate disaggregation of hydro-meteorological processes

Anna Venediki¹, Savvas Giannoulis¹, Christos Ioannou¹, Lamprini Malatesta¹, Georgios Theodoropoulos¹, Georgios Tsekouras¹, Yannis G. Dialynas², Simon Michael Papalexiou¹, Andreas Efstratiadis¹ and Demetris Koutsoyiannis¹

Department of Water Resources and Environmental Engineering, National Technical University of Athens ²School of Civil and Environmental Engineering, Georgia Institute of Technology, Atlanta, USA

1. Abstract

Castalia is a software system that performs multivariate stochastic simulation preserving essential marginal statistics, specifically mean value, standard deviation and skewness, as well as joint second order statistics, namely auto-and cross-correlation. Furthermore, Castalia reproduces long-term persistence. It follows a disaggregation approach, starting from the annual time scale and proceeding to finer scales such as monthly and daily. To assess the performance of the Castalia system we test it for several hydrometeorological processes such as rainfall, sunshine duration and wind speed. To this aim we retrieve time series of these processes from a large database of daily records and we estimate their statistical properties, including long-term persistence. We generate synthetic time series using the Castalia software and we examine its efficiency in reproducing the important statistical properties of the observed data.

Acknowledgment: This research is conducted within the frame of the undergraduate course "Stochastic Methods in Water Resources" of the National Technical University of Athens.

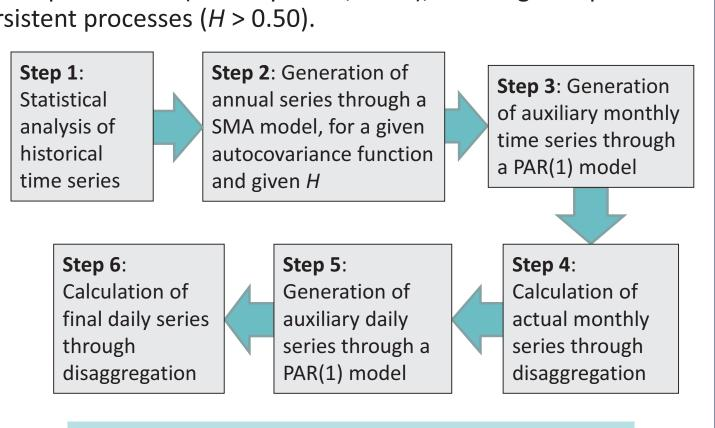
4. The software system Castalia (1) • The model performs multivariate stochastic simulation on annual model.

- The model performs multivariate stochastic simulation on annual, monthly and daily scales following a disaggregation approach (Koutsoyiannis and Efstratiadis, 2001; Dialynas, 2011; Dialynas et al., 2011).
- At all scales the marginal statistics (mean value, standard deviation, skewness) and the joint second order statistics (auto- and cross-correlations);
- At multi-year scales the long term persistence (LTP);
- At mater year scales the long term persist
 At sub-annual scales the periodicity;
- At daily scale the intermittency.

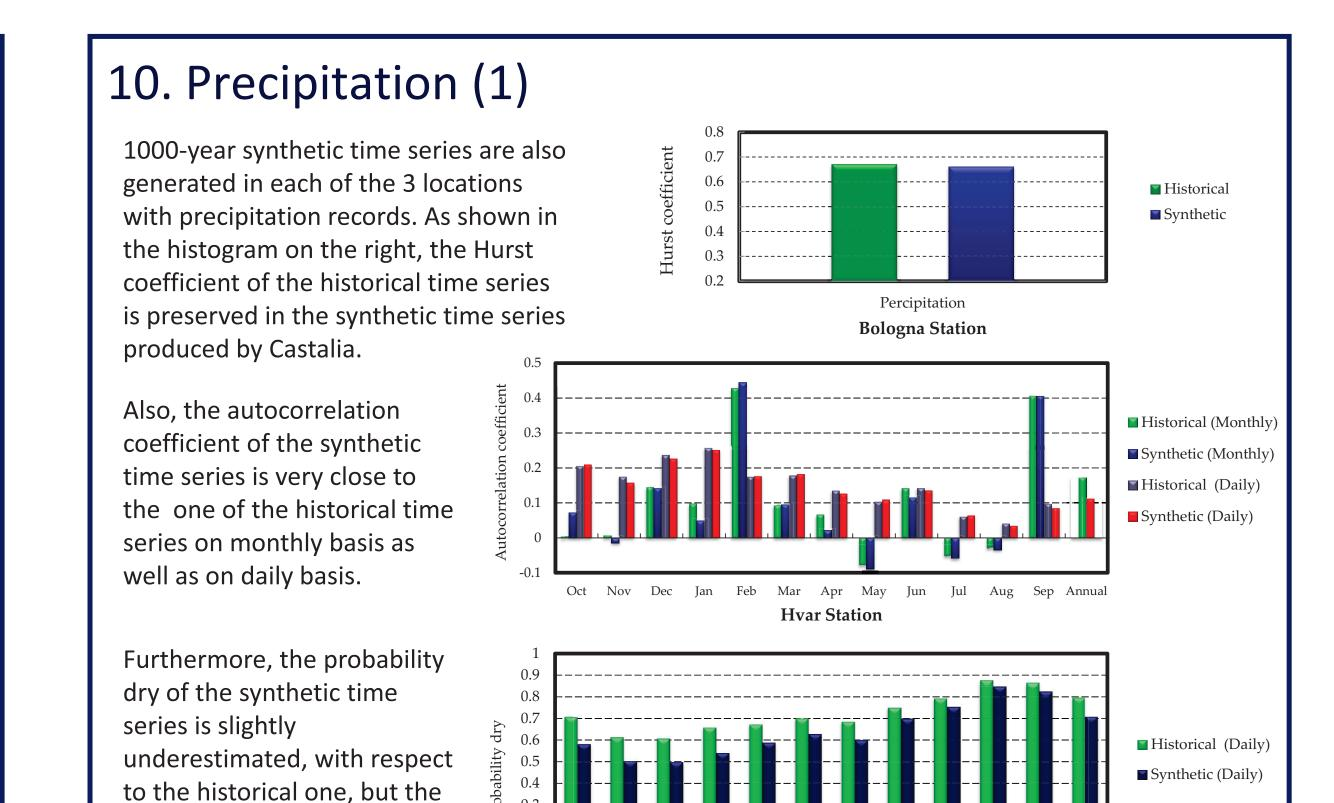
• The system preserves :

- LTP is reproduced through a symmetric moving average (SMA) scheme for a generalized autocovariance function with user-specified parameters (Koutsoyiannis, 2000), allowing to represent from ARMA-type (H = 0.50) to highly persistent processes (H > 0.50).
- Auxiliary series are provided by a multivariate PAR(1) scheme, both for the monthly and daily scales (Koutsoyiannis, 1999).
- A disaggregation procedure is employed to ensure statistical consistency between the three temporal scales; first the monthly series are adjusted to the known annual ones, and next the daily time series are adjusted to the disaggregated monthly ones

(Koutsoyiannis, 2001).



Flowchart of computational procedures of Castalia



2. Data Set - Preprocessing

☐ We retrieve daily time series of wind speed, sunshine duration and precipitation from "KNMI Climate Explorer" (http://climexp.knmi.nl/), "European Climate Assessment & Data (ECA&D)" (http://eca.knmi.nl/) and "Deutscher Wetterdienst" (http://www.dwd.de).

- oxdot Time series were selected based on the criteria below:
- Length of time series ≥ 70 years (for relatively reliable estimation of the Hurst coefficient);
 Available wind speed metadata (measurement height above ground).
- \square We examined three time series for each of the above variables.
- Wind speed data with changes in the measurement height were adjusted, in order to refer to the most recent observation height.
- The sunshine duration (S) is a variable bounded from both below and above with finite probability of zero value. Considering that the Gamma distribution is used in several software systems (including Castalia) for the generation of synthetic time series, it is useful to associate the distribution of the relative sunshine duration (X) with the Gamma distribution. That is achieved by the logarithmic transformation $Y = -\ln(1 X)$ so that the domain of the transformed variable is $[0, +\infty)$ and the value X = 0 corresponds to Y = 0.

$\lambda = 0$ corresponds to $T = 0$.					
Station	Country	Latitude	Longitude	Variables	Time series period
Eelde	Netherlands	53.12N	6.58E	Sunshine duration	1906-2011
				Wind speed	1906-2011
Karlsruhe	Germany	49.04N	8.36E	Sunshine duration	1936-2011
				Wind speed	1945-2011
Maastricht	Netherlands	50.84N	5.68E	Sunshine duration	1906-2011
				Wind speed	1927-2011
Bologna	Italy	44.50N	11.35E	Precipitation	1813-2007
Hvar	Croatia	43.17N	16.45E	Precipitation	1857-2008
Pesaro	Italy	43.91N	12.90E	Precipitation	1871-2008

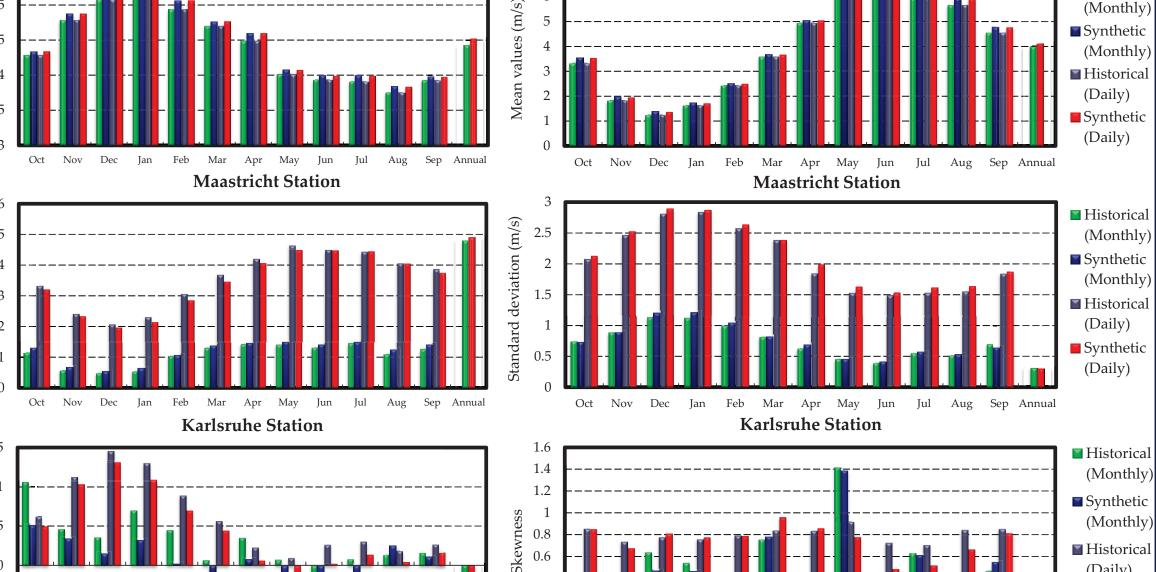
5.The software system Castalia (2)

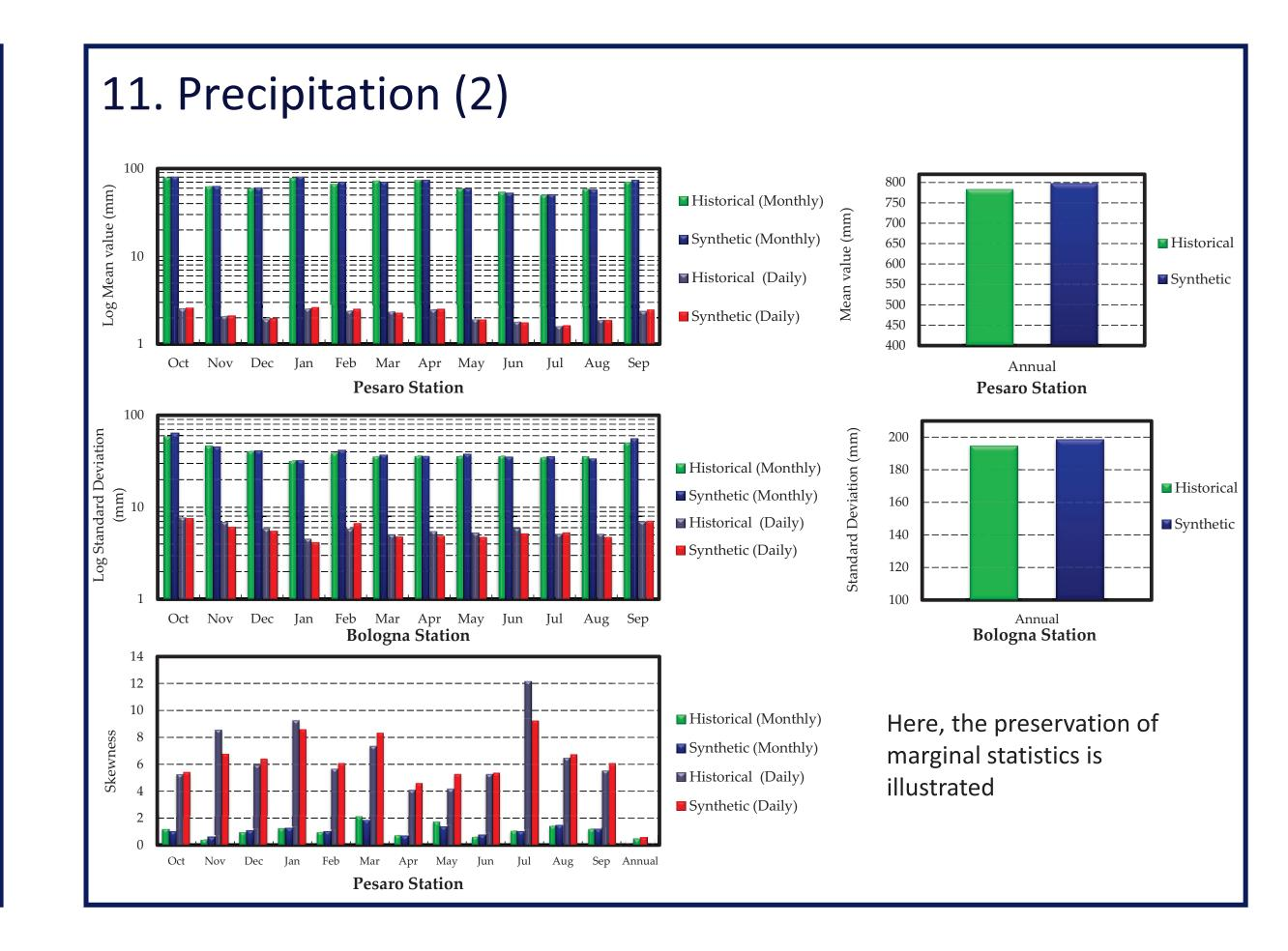
☐ LTP is modelled using a parametrically defined generalized autocovariance function:

 $\gamma_i = \gamma_0 [1 + \kappa \beta j]^{-1/\beta}$

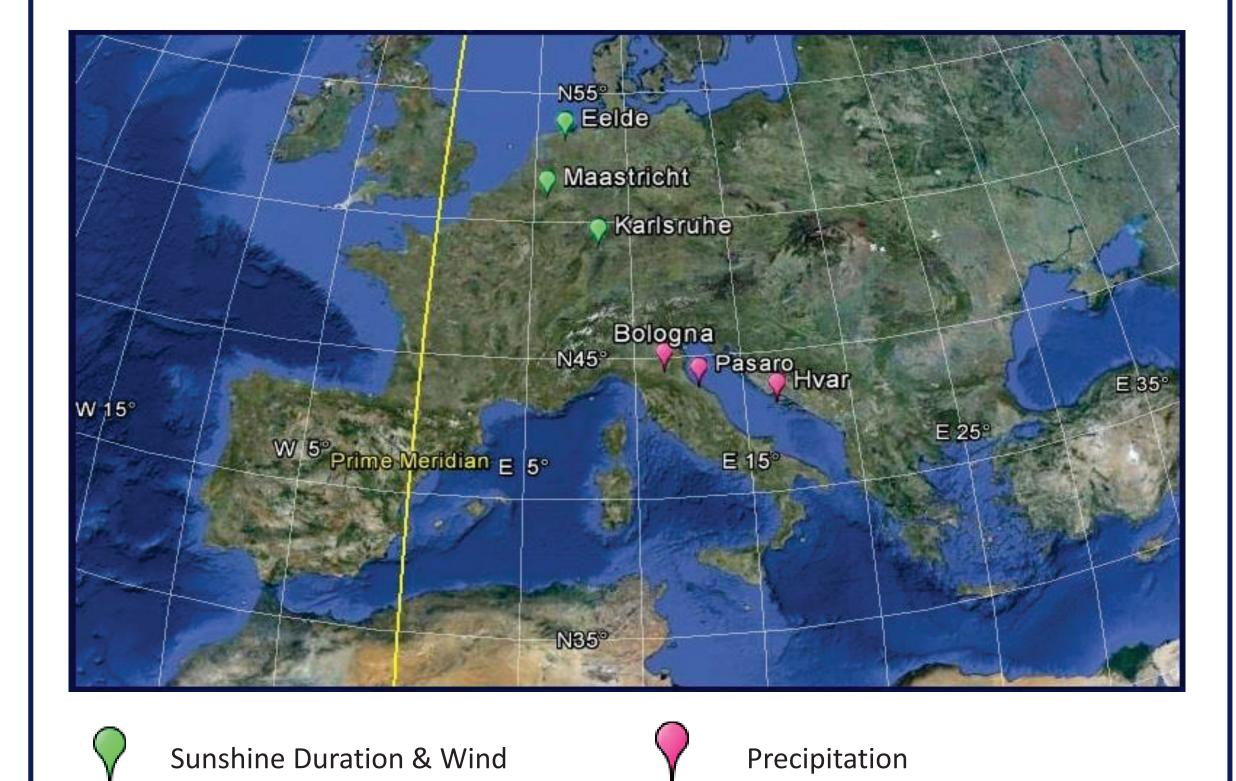
where γ_i is the autocovariance for lag j and κ and θ are parameters.

- ☐ This theoretical autocovariance function is fitted to the sample autocovariance of each annual variable. The parameters of the Symmetric Moving Average (SMA) model are estimated using this theoretical autocovariance function and the annual marginal and joint second order statistics (Koutsoyiannis 2000).
- ☐ The Castalia program can also handle possible intermittent behaviour of variables on the daily time scale using the following parameters chosen by the user:
- k_1 and k_2 , which within a Markov chain model express the probability of a zero value occurring in the current time step if there is a zero (k_1) or a non-zero value (k_2) value in the previous time step;
- $-k_3$, which expresses the probability of the values of all variables being zero in the current time step, if at least one of them is zero;
- π_0 and I_0 , which are parameters of an empirical round-off rule, according to which a percentage π_0 of the generated values below a threshold I_0 are converted to zero.
- ☐ All three procedures generate zero values and they all contribute to the final frequency of zero values.



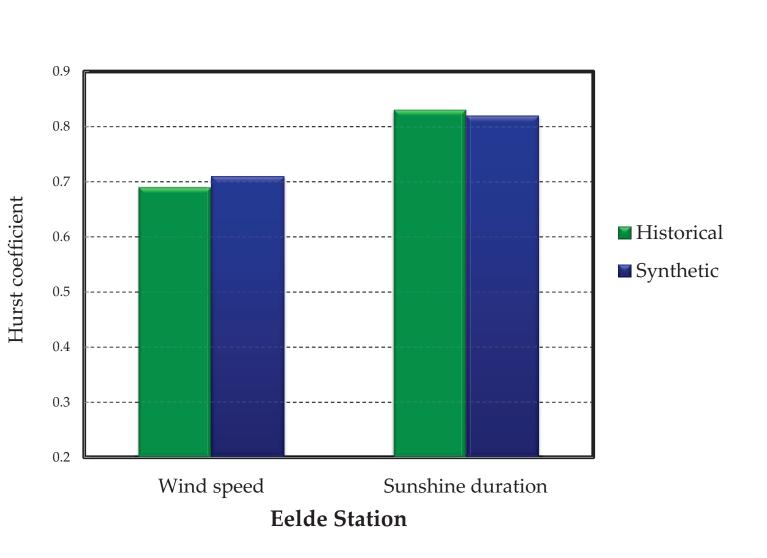


3. Locations of stations



6. Sunshine Duration & Wind Speed (1)

Synthetic time series with a length of 1000 years are generated in each of the 3 locations having both wind speed and sunshine duration records. The proposed logarithmic transformation of the sunshine duration data is used and, after the generation of the synthetic time series of the transformed variables Y, the synthetic daily time series of the sunshine duration X are calculated by applying the reverse transformation on the Y daily time series. To test the reliability of the software system, historical and synthetic statistics are intercompared.



The chart on the left depicts the histogram of the Hurst coefficient, as it is estimated from historical and synthetic time series. Apparently, the Hurst coefficient is preserved. Notice that both values exceed 0,65, which indicates long-term persistence.

9. Sunshine Duration & Wind Speed (4) The autocorrelation coefficients of the synthetic (Monthly) Billistorical (Monthly) Synthetic (Daily) The autocorrelation coefficients of the synthetic (Monthly) Synthetic (Monthly) Synthetic (Daily) Fig. May Dec Jan Feb May Apr May Jan Jul Aug Sep Annual Waastricht Station At the chart on the left the probability of no sunshine is presented; this probability is reproduced at a satisfactory level.

12. Conclusions

overall performance is

satisfactory.

- ☐ The Castalia software can be used for multivariate stochastic simulation of hydrometeorological processes such as sunshine duration, wind speed and precipitation on annual, monthly and daily scale,
- □ The software system preserves satisfactorily the marginal and the joint second order statistics.
 □ High values of the Hurst coefficient were observed for all processes. It is important that the
- Castalia software preserves the Hurst coefficient too.

 Considering that Castalia software was initially developed for the simulation of rainfall and runoff, it is confirmed that this program can further conduct stochastic simulations of a wide spectrum of hydrometeorological variables on these three time scales.
- ☐ There is room for improving Castalia software to explicitly incorporate the use of nonlinear transformations of variables, to avoid pre-processing and post-processing of the generated time series, as happened in the generation of sunshine duration.

References

- Dialynas, Y., A computer system for the multivariate stochastic disaggregation of monthly into daily hydrological time series, Diploma thesis, 337 pages, Department of Water Resources and Environmental Engineering National Technical University of
- Dialynas, Y., S. Kozanis, and D. Koutsoyiannis, A computer system for the stochastic disaggregation of monthly into daily hydrological time series as part of a three–level multivariate scheme, European Geosciences Union General Assembly 2011, Geophysical Research Abstracts, Vol. 13, Vienna, EGU2011 290, European Geosciences Union, 2011.
- Koutsoyiannis, D., and A. Efstratiadis, A stochastic hydrology framework for the management of multiple reservoir systems, Geophysical Research Abstracts, Vol. 3, European Geophysical Society, 2001.
- Koutsoyiannis, D., A generalized mathematical framework for stochastic simulation and forecast of hydrologic time series, Wat. Resour. Res., 36(6), 1519–1533, 2000.